16th IEEE International Requirements Engineering Conference Sept 8-12 Barcelona, Spain



3rd International Workshop on Visualization in Requirements Engineering REV'08

Program Chairs
Brian Berenbach & Olly Gotel

Page 1 REV'08 Workshop

Program Committee

Ian Alexander, Scenario Plus Ltd, UK

Nelly Bencomo, Lancaster University, UK

Daniel Berry, University of Waterloo, Canada

Manfred Broy, Technische Universität München, Germany

Betty Cheng, Michigan State University, USA

Krzysztof Czarnecki, University of Waterloo, Canada

Nancy Day, University of Waterloo, Canada

Christof Ebert, Vector Consulting

Holger Giese, Hasso Plattner Institute

Seok-Won Lee, University of North Carolina at Charlotte, USA

Frank Marchese, Pace University, New York, USA

Stephen Morris, City University, London, UK

Harold Ossher, IBM Corporation, USA

Raghvinder Sangwan, Pennsylvania State University, USA

Peter Sawyer, Lancaster University, UK

Eric Yu, University of Toronto, Canada

Page 2

Why a workshop on Visualization (1)?

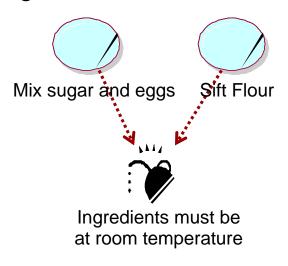
It has been found empirically that text specifications are inherently ambiguous. The ambiguity is exacerbated with global software development, different languages and cultures.

Graphical models are inherently unambiguous

"Mix the sugar and eggs.
Sift the flour. The ingredients must be at room temperature"

Mix what? – the sugar, the eggs the flour or some combo?

VS.



Unambiguous!

Page 3 REV'08 Workshop

Why a workshop on Visualization (2)?

- □ It is extraordinarily difficult to get stakeholders across multiple time zones to effectively review complex requirement specifications
- □Graphical models can be reviewed by all stakeholders together with minimal language or cultural issues.

VS.

This

Consent Management

Consen

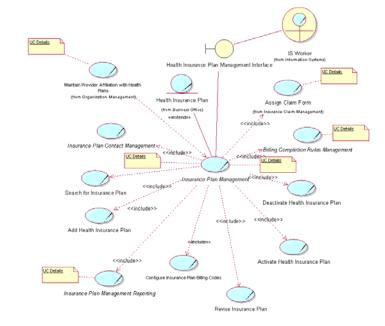
Page 4 REV'08 Workshop

Why a workshop on Visualization (3)?

- □ Hierarchical Storage Mechanisms for requirements breakdown with cross-cutting requirements and scale.
- □ Graphical models size nicely and manage crosscutting requirements without difficulty

Tag	Name	TracedFrom	Traced-to
		CS C96, CS C97, CS C153, CS C154, CS C155, CS C241, CS C297,	
SUC101	Filter View in IET Central	CS C378, CS C379, CS C380, CS C381, CS C382, CS C383, CS C484	BUC17, BUC18, BUC22, BUC201
		CS C29, CS C40, CS C189, CS C190, CS C191, CS C248, CS C244,	
SUC107	Change Active Project in MSD	CS C302	BUC196, BUC201
800111	View Concepts in MSD	CS C44, CS C195, CS C284, CSC387, SUC116, SUC121	BUC17, BUC18, BUC22, BUC201
			BUC6, BUC18, BUC23, BUC25, BUC124, BUC125, BUC131, BUC135,
UC112	View Drawing in MSD	CS C236, CS C269, CS C338, CS C340, SUC 120, SUC 121	BUC145, BUC146, BUC201, BUC202
	View Material Flow Diagram in IET		
SUC113	Central	CS C230, CS C231, CSC242, SUC122	BUC3
SUC114	View Projects in IET Central	CS C298, CS C305, SUC122	BUC17, BUC18, BUC22, BUC201
		CS C74, CS C101, CS C102, CS C156, CS C158, CS C218, CS C227,	
SUC115	View Properties in IET Central	CS C228, CS C300, CSC385, SUC122	CSCOMP 121
		CS C192, CS C193, CSC194, CS C195, CS C196, CSC197, CSC209,	BUC6, BUC17, BUC22, BUC35, BUC36, BUC37, BUC201, SUC26, SUC29,
SUC116	Manage Concepts in MSD	CS C283	SUC34, SUC40, SUC55, SUC111, SUC132, SUC138, SUC134
SUC117		CS C216, CS C217, CS C218, CS C219, CS C220, CS C221, CS C226, CS C295, CS C296, CS C297, CS C309	BUC47, BUC48, SUC92, SUC94, SUC97, SUC99
	<u> </u>	· · · ·	 ' ' ' ' ' ' ' ' ' ' ' ' ' ' '
SUC119	Manage Groups in IET Central	CS C52, CS C54, CS C56	SUC15, SUC24, SUC90, SUC95, SUC96, SUC98
SUC122	View Objects in IET Central	CS C213, CS C226, CS C227, CS C230, CS C231, CS C242	SUC63(s), SUC64, SUC65, SUC113, SUC114, SUC115
	Manage Collections (Dashboards)		
SUC123	in IET Central		SUC39, SUC63(s), SUC74, SUC76, SUC77
SUC124	Promote Objects in IET Central	CS C75, CS C308, CS C309	SUC48, SUC49, SUC50
			BUC6, BUC17, BUC22, SUC17, SUC18, SUC19, SUC23, SUC27, SUC32,
SUC125	Manage System Elements in MSD		SUC36, SUC52, SUC53, SUC61, SUC69, SUC83, SUC94
		CS C412, CS C413, CSC414, CS C415, CS C416, CSC417, CSC418,	
SUC131		CS C419, CS C420, CSC421, CS C422, CS C423, CSC424, CSC425,	BUC18, BUC201
UC136	Refresh Drawing in MSD	SUC120	BUC17, BUC18, BUC22, BUC201
	I	L	BUC6, BUC18, BUC23, BUC25, BUC124, BUC125, BUC131, BUC135,
SUC137	Open Drawing in MSD	SUC120	BUC145, BUC146, BUC201, BUC202
	la	Lucia	BUC6, BUC18, BUC23, BUC25, BUC124, BUC125, BUC131, BUC135,
/UC138	Check in Drawing in MSD	SUC120	BUC145, BUC146, BUC201, BUC202

Trace Map

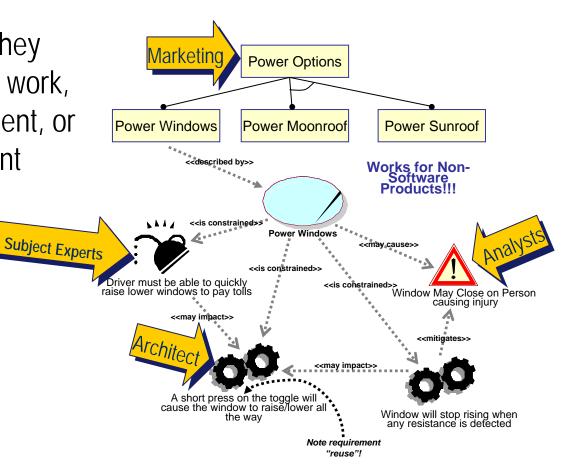


Page 5 REV'08 Workshop

VS.

Why a workshop on Visualization (4)?


Different teams work on different requirement sets. With a conventional approach, they may not see each others work, or the traces may be absent, or may break across different media.



Page 6 REV'08 Workshop

Why a workshop on visualization (5)?

Natural Language techniques just do not SCALE!



Page 7 REV'08 Workshop

Conclusions

The workshop chairs believe that:

- □Natural language techniques alone are not sufficient and viable
- □Visualization techniques work, and work better than traditional text approaches:
 - □Scalability
 - □Overcoming global boundaries
 - □Improved Communication
 - □Support for cross-cutting
 - □Inherently Unambiguous

Page 8 REV'08 Workshop

Workshop Goals

- The workshop aims to provide a collaborative session in which ideas related to the visualization of requirements and ways of making them practical are shared, reviewed and debated.
- The controversy surrounding the practicality of nontraditional requirements engineering techniques will be discussed.
- The workshop will be used to identify future work, issues, problems and priorities, and to propose recommendations around these dimensions for requirements engineering visualization research.

Page 9 REV'08 Workshop

Issues that speakers should address

- · What is the problem you are working on?
- How and why is visualization expected to help?
- Who and what is the visualization for? How are they expected to use it?
- What visualization(s) have you created?
- How was it (they) derived and constructed?
- How does it (they) work?
- Show and tell -- explain your poster...
- Has your visualization(s) been used in practice? If so, with what results? If not, what are your plans for validating your work?
- Critique your visualization(s) (i.e., pros, cons, strengths and weaknesses).
- Next steps? Open questions? Include any suggestions as to how things could be done differently/better. Perhaps compare with the state of the art or state of the practice.

Page 10

Morning Program

09:00 – 09:30 **Welcome to REV'08 and Program Overview** -- Brian Berenbach & Olly Gotel

09:30 – 10:30 Session 1 Visualization Languages and Notations

- Kurt Schneider, Kai Stapel and Eric Knauss -- Beyond Documents: Visualizing Informal Communication (Full Paper – 30 mins)
- Kamaljit Kaur Bimrah, Haralambos Mouratidis and David Preston -- Modelling Trust Requirements by Means of a Visualization Language (Short Paper – 20 mins)
- Facilitated Discussion on Presenters' Visualization Posters (15 minutes)

10:30 – 11:00 Coffee/Tea Break

11:00 – 12:30 Session 2: Visualizing Relationships and Traces in Requirements Engineering

- Philipp Heim, Steffen Lohmann, Kim Lauenroth and Jürgen Ziegler -- Graphbased Visualization of Requirements Relationships (Short Paper – 20 mins)
- Stefan Winkler -- On Usability in Requirements Trace Visualizations (Short Paper 20 mins)
- Daniel Lübke, Kurt Schneider and Matthias Weidlich -- Visualizing Use Case Sets as BPMN Processes (Short Paper – 20 mins)
- Facilitated Discussion on Presenters' Visualization Posters (15 mins)
- Introduction to Session 4 and Formation of Working Groups so you can start thinking over lunch. This will involve a look at visualizations from REV'06 and REV'07 (15 mins)

12:30 – 14:00

Lunch

Page 11

Afternoon Program

14:00 – 15:30 Session 3: Visualizing the Impact of Requirements Decisions in Product Line Environments

- Krzysztof Wnuk, Bjorn Regnell and Lena Karlsson -- Visualization of Feature Survival in Platform-Based Embedded Systems Development for Improved Understanding of Scope Dynamics (Full Paper – 30 mins)
- Clotilde Rohleder -- Visualizing the Impact of Non-Functional Requirements on Variants - A Case Study (Full Paper – 30 mins)
- Ian Alexander Visualizing Rationale (Guest Presentation 15 mins)
- Facilitated Discussion on Presenters' Visualization Posters (15 mins)

15:30 – 16:00 Coffee/Tea Break

16:00 – 17:30 Session 4: Working Session

- 2 groups / 2 tasks: To Brainstorm the Scope of Visualization Use in Requirements Engineering and Create a Taxonomy of Visualization Techniques -- Current Status; Benefits Anticipated and Achieved; Challenges; Proposed Areas for Future Research (Facilitated Working Groups -- 1 hour)
- Working Groups Report Back (20 mins)
- REV'08 Wrap-up -- Brian Berenbach and Olly Gotel (10 mins)

Page 12 REV'08 Workshop

And Now...

On with the workshop!

Page 13 REV'08 Workshop